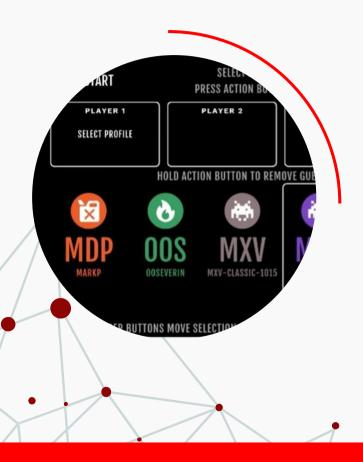




HOME TEAM

Set-up Guide



HOME TEAM

Non-commercial machine owners can now set up a "Home Team" for frequent players. Once on the "Home Team", you don't have to repetitively scan your QR code to get connected.





HOW TO GET TO THE INSIDER CONNECTED SETUP MENU ON THE MACHINE



Red buttons allow you to navigate menu items

Black button selects

Green button exits any menu

Stern Insider Connected Setup

About Setup Connection Test Connection Stern Insider Connected

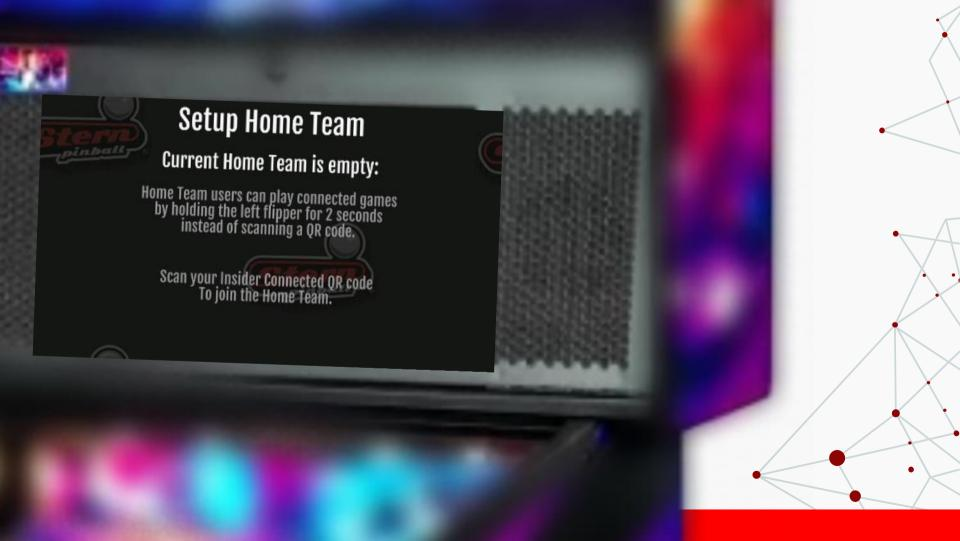
Home Team allows you to log in to Insider Connected without scanning your QR code.

Software Update

Requires "Use Insider Home Team"
to be enabled to access. Press
enter to enable Home Team.

Press the black button on the coin door twice and navigate to NET to get to the Insider Connected Setup Menu















We used the buttons on the coin door to configure the Home Team but...





Bring up the Home Team



Press and hold the left flipper for two seconds to bring up the Home Team

HOME TEAM STRUCTURE



Select a player from the Home Team to play



Players use the left and right flippers to navigate to their avatar in the roster



...and the action button to select their avatar and move it to the player slot

For the games that do not have the action button, pressing both flipper buttons at the same time substitutes for the 'Action Button', and the screen text changes appropriately.

Reorder & remove players









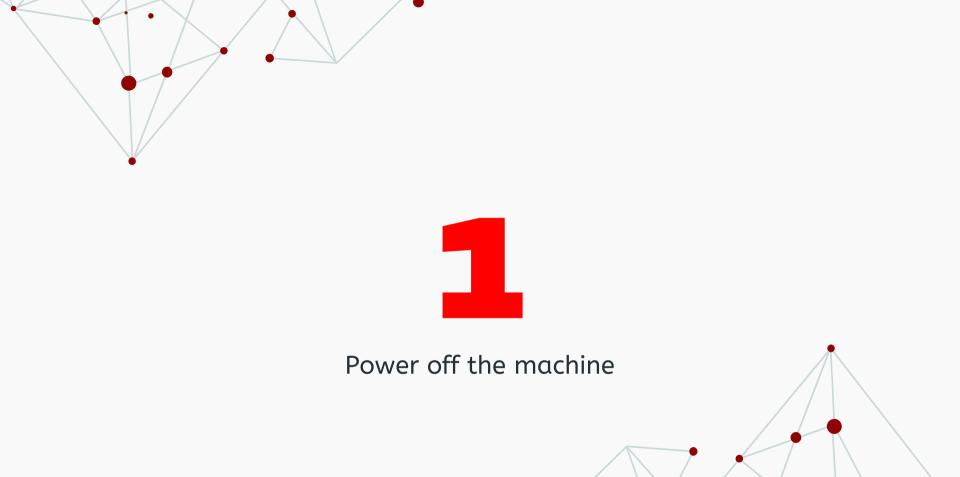
Manage Home Team guests








Guests can be removed at any time













Game Adjustment Settings





Start the game!



Press the Start button to begin the game!







